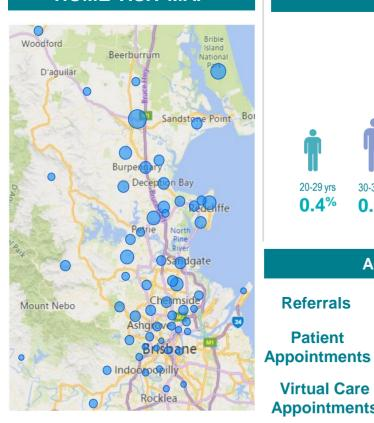
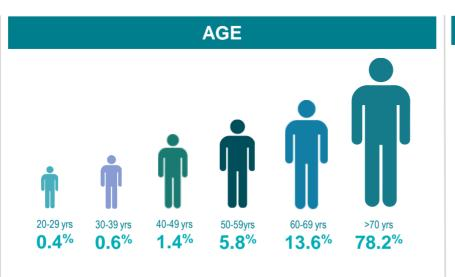
# Community Palliative Care 2023/2024


## HOME VISIT MAP





## **ACTIVITY**

1.395 Referrals



**Virtual Care Appointments** 

**Patient** 

13,061

# ego

# **CULTURAL AND LINGUISTIC DIVERSITY**

#### Top Languages at Home

- ♣ English 97.57%
- ♣ Samoan 0.40%
- ♣ Italian 0.36%
- Asian not elsewhere inc- 0.18%
- ♣ Hindi 0.18%

#### Top Patient Birthplace

- ♣ Australia 74.01%
- ♣ England 9.32%
- New Zealand 6.55%
- ♣ Scotland 1.69%
- Netherlands 1.29%

# **Top Patient Religions**

- No Religion/Not Stated 59.83%
- ◆ Catholic 16.99%
- Anglican Church of Australia 5.39%
- Christian 4.10%
- ♣ Anglican 3.83%



Aboriginal &/or TSI - 1.59 %

# **TOP REFERRERS**

Hosp	63.3%	

**Other Community-Based** 17.4% **Services** 

**Community-Based GP/Medical Practitioner** 

17.1%

# **CONSUMER FEEDBACK**

### **Top Compliment Themes**

- Humaneness/Caring 81.63%
- Professional Conduct 11.22%
- ♣ Communication 3.06%
- ♣ Treatment 3.06%
- Patient Rights 1.02%



